

CDI College COVID-19 Safety Plan

for Safe Campus Operations

This plan is designed to support safe levels of in-person teaching, learning, administrative and support services at CDI College while COVID-19 presents a risk to our community. The plan follows Go-Forward Guidelines for the post-secondary sector, WorkSafe BC Guidelines, Provincial Health Officer recommendations and other health and safety frameworks.

The protocols in this plan do not replace existing health and safety policies and procedures at the College, but instead work in tandem with them to keep our community safe.

This plan will be updated regularly to reflect changes in response to new information, updated procedures, or guidance from the Provincial Health Officer, WorkSafe BC or the Ministry of Advanced Education, Skills and Training.

Safe operations on our campus are guided by the following principles:

- Our top priority is the health and safety of our students, faculty and staff.
- We follow the guidance from Go-Forward Guidelines for the post-secondary sector and WorkSafe BC Guidelines for returning to in-person activities.
- We recognize that the COVID-19 pandemic situation is ever-changing and we must be flexible and adaptable in our approach, prepared to be able to relax or tighten restrictions as circumstances dictate

Reducing the Risk of COVID-19

COVID-19 is a respiratory infection that is transmitted through person-to-person contact.

The virus that causes COVID-19 spreads in several ways, including through droplets when a person coughs or sneezes, and from touching a contaminated surface and then touching the face. Higher risk situations require adequate protocols to address the risk. The risk of COVID-19 depends on the amount of virus circulating in the community, which changes from place to place and over time. Community transmission is monitored by public health authorities in British Columbia.

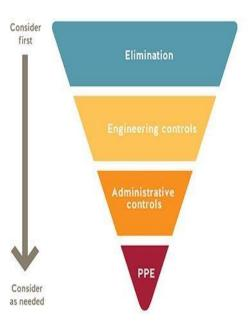
When selecting the most appropriate prevention measures, consider the current level of community transmission of COVID-19 as well as the feasibility and effectiveness of the intervention. The collection of prevention measures chosen will depend on what the institution needs to function.

First level protection (elimination): Where practical, promote safe physical distancing between people as recommended by the Provincial Health Officer. Use policies and procedures to reduce the number of prolonged close contacts among faculty, staff and students. These may include creating assigned seating in classrooms.

Second level protection (engineering controls): In situations where physical distancing cannot be maintained **and** a large number of contacts are expected, install physical barriers to reduce the numbers of close contacts.

Third level protection (administrative controls):

Establish rules and guidelines, such as cleaning protocols, advising faculty, staff and students not to share tools, or implementing one-way doors or walkways. Maintain hand hygiene stations and clean high touch surfaces.



Fourth level protection (protective Equipment or PPE): During

periods of high levels of community transmission and when physical distancing is difficult to maintain, consider the use of PPE, such as nonmedical masks. Be aware of the limitation of non-medical masks to protect the wearer from respiratory droplets. Ensure faculty, staff and students are using masks appropriately.

Note that PPE may be mandatory in certain post-secondary settings (e.g., clinical settings, laboratories). Health experts advise that masks may be problematic for some people, such as those with asthma, autism, or hearing impairments. For this reason, alternate PPE options should be included in planning.

Roles and Responsibilities

Safety is everyone's responsibility. To reduce the risk of COVID-19 transmission, all members of the College community have particular roles and responsibilities related to each level of protection.

As an institution, CDI College commits to:

- Ensuring our College is in compliance with all provincial and federal health and safety regulations
- Ensuring every campus returning to campus has a COVID-19 safety plan in place
- Ensuring common areas, classrooms and offices have been analyzed for safe occupancy limits and have maximum capacities clearly posted
- Ensuring necessary signage is posted at all entrances, washrooms and common areas
- Providing flexibility, tools and resources for employees to be able to work from home when necessary
- Installing physical barriers such as Plexiglas where physical distancing is not possible,
- Providing guidelines, training and signage for students and employees regarding safe conduct on campus
- Ensuring adequate handwashing and hand sanitizing supplies are available on campus

- Ensuring enhanced cleaning protocols are followed
- Ensuring College relevant policies and practices (e.g., travel, illness, self-isolation, working from home etc.) adequately address COVID 19 and are clearly communicated

Campus Directors, Program Heads and other administrators are responsible for:

- Reading and understanding the College COVID-19 safety plan and related materials
- Ensuring their functional areas on campus or returning to campus have departmental-level COVID-19 safety plans in place if applicable

All employees and students are required to abide by the following safety protocols before coming to campus and/or while on campus:

- Self-assessing daily for COVID-19 symptoms
- Fill out the self-monitoring sign in sheet (COVID-19) at reception
- Take temperature
- Reading and understanding campus or departmental COVID-19 safety plans.
- Attending health and safety meetings as required.
- Following posted safety signage such as room occupancy, physical distancing, direction of travel, and seating.
- Following posted safe hygiene and hand-washing practices.
- Wearing medical or non-medical PPE as circumstances require.

Campus visitors are required to abide by the following:

- Self-assessing daily for COVID-19 symptoms
- Registering at the reception and provide required information for the guest screen log
- Take temperature
- Following posted safety signage such as room occupancy, physical distancing, direction of travel, and seating.
- Following posted safe hygiene and hand-washing practices.
- Wearing medical or non-medical PPE as circumstances require.

Protocols for Accessing Campuses Safely

COVID-19 self-assessment

All faculty, staff, students and visitors must assess themselves daily for COVID-19 symptoms prior to accessing campus. COVID-19 symptoms are similar to other respiratory illnesses including flu and common cold. They include:

- Fever or chills
- Loss of appetite
- Cough
- Difficulty breathing
- Sore throat
- Nausea or vomiting

- Loss of sense of smell or taste
- Headache
- Body aches
- Extreme Fatigue

or tiredness

Diarrhea

Symptoms can range from mild to severe. Most people with COVID-19 have mild illnesses, but symptoms can sometimes suddenly worsen in a few days. People infected with COVID-19 can also experience gastrointestinal symptoms such as diarrhea, nausea, and vomiting a few days after the onset of the above symptoms.

- The BC COVID-19 self-assessment tool is available online for conducting self-assessments: https://bc.thrive.health/.
- Signage posted at all building entry points communicates expectations for completing a self-assessment to all individuals before they enter the campus.
- Anyone with symptoms associated with COVID-19 as well as anyone who has travelled outside Canada in the previous 14 days, or anyone identified as a close contact of a person with a confirmed case of COVID-19 must self-isolate in accordance with guidance from the BC Centre for Disease Control.
- In some circumstances, the College may require individuals to provide self-reporting declarations. This will be dependent on the risk presented, including contact intensity (e.g., healthcare practicums, etc.).
- Contact 8-1-1 or a medical provider if further health advice is required

If faculty, staff, or students develop symptoms while at the campus:

- Separate the symptomatic individual from others in a supervised area and direct the symptomatic individual to return to their place of residence. Arrangements for transportation should be coordinated if required.
- If symptoms persist, the individual should be instructed to contact 8-1-1 or their local healthcare provider for further direction.
- Staff responsible for facility cleaning must clean and disinfect the space where the individual was separated and any areas used by them (e.g., classroom, bathroom, common areas).

Protocol for Reporting Instructor/Staff/Students Presumptive / Confirmed Case

An instructor, staff or student with a probable or confirmed case for COVID-19 is expected to notify the College if:

- they test positive for COVID-19; or
- they are experiencing symptoms consistent with COVID-19. Symptoms include a fever exceeding 38.0°C (100. °F), and any of the following: shortness of breath, coughing or difficulty breathing, headache, muscle aches, sore throat and fatigue, or

 someone in their household or with whom they have had close contact tests positive for COVID-19 or is experiencing symptoms consistent with COVID-19

Instructor/Staff Reporting

If you develop symptoms of COVID-19, you will need to:

- contact your supervisor
- self-isolate for a minimum of 10 days so you do not potentially spread the disease to others.
 Sick employees can return to work when symptoms cease unless otherwise advised by the provincial health authorities.

<u>Note:</u> If you have tested positive for COVID-19, you will be required to self-isolate for a minimum of 14 days, track and report your symptoms, and be retested before being cleared to work.

Supervisors should follow the communication protocol as specified in the Company's Emergency Response Plan released in April 2020 and report the case to the next level in the Chain of Command. They must maintain the confidentiality of any such report to avoid any potential violation of privacy laws. The VP Operations or his appointed representative will be responsible for any contact with the government officials.

Student Reporting

• Students are asked to notify the Reception at the campus by email or calling the campus reception number. Student Services will follow up with the student.

Offices: Protocols for returning to operation

The following information provides guidance regarding office space including workplace operations, workstations, communal spaces, deliveries and elevator use, as well as working from home.

Building Access

Workplaces should stagger start and end times if crowding at entry and exit locations means the physical distancing requirement of at least 2 metres cannot be maintained. Alternatively, consider designating doors for entry and exit to prevent workers and others from coming into proximity with one another.

- Provide hand sanitizer to workers as they enter the building.
- Post <u>signage</u> indicating that employees, students, or visitors exhibiting COVID-like symptoms are not allowed to enter the office building.

Workplace operations

 Alternate and/or add additional shifts to reduce the risk of exposure and maintain the physical distancing requirement.

- Avoid meetings or gatherings where physical distances cannot be maintained. Consider using larger rooms, moving meetings outside, or having all or some attendees attend virtually.
- Create cohorts of workers who work together and who do not interact with other cohorts. This
 will assist in reducing transmission throughout the workplace in the event that a staff member
 becomes ill.
- Establish one-way staircases to minimize worker contact post signage to indicate direction.

Workstations

- If office attendance is required, position workers in a location that allows them to put more distance between themselves and their co-workers or customers. Arrange workstations at least 2 metres apart and away from communal pathways.
- If necessary, install effective <u>barrier</u> (e.g., plexiglass shields) between workstations.
- Where possible, cancel in-person meetings and hold meetings by teleconference, video conference, or email instead.

Communal space

- If possible, make communal pathways one directional to reduce personal interactions.
- Limit the number of workers allowed in common areas at any one time. Stagger break times to reduce large gatherings and encourage workers to take breaks at their own desk or outside.
- Distance the tables in lunch rooms.
- If breaching the physical distancing requirement is unavoidable, plan the work task and provide instructions to workers to ensure that time spent in close proximity is minimized.
- Do not provide communal foods.
- Allow communal doors to remain open throughout the workday to reduce contact with door handles.
- Establish <u>hygiene practices</u> that address the needs of the workplace that includes the requirement to wash or sanitize hands after coming into contact with public items.

Outside visitors

- Visitors to the workplace should be prearranged, staggered, and safety protocols should be communicated before entry into the workplace (e.g., email and/or signage posted to entrance). Keep a record of visitors to the workplace.
- Post signage at the workplace to inform everyone of the measures in place.
- When booking appointments, visitors should be reminded to reschedule if they experience symptoms typical of COVID-19 or are placed on self-isolation.
- Minimize non-essential in-person interaction between workers and visitors (e.g., use of virtual meeting tools, email, or telephone).
- Waiting areas should be arranged to maintain physical distancing requirement. Install
 <u>barriers</u> between receptionists and visitors (e.g., plexiglass). Place markings on the floor directing visitors where to stand when approaching front desk.

- Provide visitor-facing staff with hand sanitizer for their use only.
- Visitors should attend appointments alone and minimize time spent in waiting area before their appointments (e.g., request visitors to wait in vehicles and text message or call when ready).
- Remove non-essential communal items, such as candy, magazines, and complimentary phone chargers.
- Beverages (coffee, tea, water) should not be offered at this time.
- Provide a safe place for visitors to dispose of used sanitizing wipes and other personal protective equipment.

Deliveries

- Ensure that delivery zones are clearly identified and limited to receivers and deliverers only.
- Arrange for suppliers and/or delivery persons to drop off goods at building entrance to avoid searching for business within the premises.
- Request contactless delivery to maintain physical distancing requirement (e.g., delivery person leaves packages in a pre-arranged location). This option may be limited if signing or proof of receipt is required.

Elevator use

- Post occupancy limits on elevators.
- Place tape or markings on the ground to indicate where workers should stand while lining up to enter the elevator. Ensure adequate space is provided for those exiting the elevator.
- Ensure elevator panels are routinely disinfected.

Safety Measures on Campus

The College supports a number of efforts to mitigate the spread of the virus.

Occupancy Limits and Physical Distancing

- The College has created an occupancy management plan to determine occupancy limits in common areas, offices, washrooms, and elevators, together with directional signage to promote and guide physical distancing throughout the campuses.
- All employees, students and visitors are expected to abide by the posted room occupancy limits and follow any directional or other signage. All persons on campus should attempt to maintain a two-meter distance from others at all times as directed by the Provincial Health Officer.

Signage

• Comprehensive COVID-19 safety signage is being implemented at all campuses. All members of the College community are expected to abide by this signage.

Examples of signage:

• Refer to appendix at the end of this document

Reducing the number of service visits

• To facilitate efficient campus visitation by students, service areas may implement "by appointment only" protocols, with staggered appointments for in-person service, together with posted occupancy limits in all service areas.

Limiting Visitors

• The College is open to employees and students to facilitate essential on-campus learning and working, and to support the remote working and learning environment.

Hand Hygiene

- The College provides and stocks adequate washroom and hand-washing facilities on site for faculty, staff and students. Capacity limits are posted for washrooms to ensure physical distancing.
- Faculty, staff, students, and visitors should wash their hands with soap and water for at least 20 seconds, including upon arriving on campus, before and after breaks, before and after eating, before food preparation, after handling cash or other materials, before and after handling common tools and equipment, etc. Supervisors and Instructors are to provide the ability for frequent handwashing or sanitizing.
- A number of hand sanitizing stations are located throughout the campus, at entry points, within departments and service areas, and in hallways to facilitate hand hygiene.
- Keep your hands away from your eyes, nose, and mouth, to help prevent infections.
- Respiratory/cough etiquette must be observed at all times.

Disinfecting and housekeeping of services

The College is cleaned and disinfected in accordance with the <u>BCCDC's Cleaning and Disinfectants for Public Settings</u>.

- An enhanced cleaning schedule focuses on cleaning high-traffic areas and high-contact surfaces, such as doors and cabinet handles, stair railings, washrooms, shared office spaces, desks, keyboards, light switches, communications devices, equipment, and common areas.
- Proper cleaning and precautions must be taken between class shifts including disinfecting surfaces such as doorknobs, keyboards, chairs, table, pens,etc. Upon arriving, students and staff members will be required to disinfecting their own tables and chairs. Upon leaving, please wipe down these services again. Instructors should disinfect their instructional space when they arrive and before they leave - chairs, mouse, keyboard, table, stapler and white board pens.
- Always use caution when using cleaners and disinfectants and follow product recommendations.
- Ensure those engaged in cleaning have adequate supplies (e.g., soap and water/hand sanitizer and disinfectant wipes).
- Public washrooms will be disinfected regularly and should have a notice for users indicating limit capacity to ensure physical distancing and asking them to use with caution.
- Remove shared items where cross-contamination is possible (e.g., shared office supplies, coffee and water stations, and snack bins).

Personal Protection Equipment (PPE)

Mandatory Masks

All staff, instructors, students and visitors must wear a mask when entering the campus. There is no entry allowed to the premises without a mask. Posters indicate the need for masks throughout the campus.

Masks are not required if you are working at your work station and where there is appropriate social distancing in place. In general we recommend you wear a mask at all times for the safety of your coworkers, students, visitors, your family and yourself.

Non-compliance with these requirements will result in a staff member, instructor, student being refused entry to the campus and possible disciplinary action.

Exemptions are made for:

- People with health conditions or with physical, cognitive or mental impairments who cannot wear one
- People who cannot remove a mask on their own

The following information is available to staff when choosing a masks and masks are also provided at the front desk. A resource guide on selecting appropriate masks for non-healthcare settings

- Homemade masks are acceptable if they meet the stated requirements:
 https://www.canada.ca/en/public-health/services/diseases/2019-novel-coronavirusinfection/prevention-risks/about-non-medical-masks-face-coverings.html
- This recommendation is separate from prescribed rules around personal protective equipment (PPE) required for use in labs and other areas as determined in Departmental Return Plans or exising safety procedures.
- Plexiglas sneeze guards have been installed at front desks to help protect reception staff during interactions with visitors, as they continue to work on the front lines.

First Aid

- Ensure first aid attendants on site have completed a first aid course that is acceptable to WorkSafe BC first aid.
- Ensure the first aid kit includes 6 surgical masks and 2 face shields (or safety eyewear)

Mental Health

Faculty, staff and students may be experiencing anxiety, depression or other mental health challenges arising from the COVID-19 pandemic.

- Resources are available to support the mental health and wellbeing of students including the College's confidential student counselling services and Here2Talk offering mental-health counselling available 24/7.
- Culturally-aware crisis support is available 24/7 to Indigenous people in B.C. through the KUU-US crisis response service.
- The Province offers a range of virtual mental health programs and services to support mental health and wellness.

Departmental COVID-19 Safety Plans

As applicable, Departmental Safety Plans are developed in accordance with additional sector specific guidelines, as provided by the provincial government, WorkSafe BC and health authorities

International Students

Because a Quarantine Act travel exemption allows students with valid study permits approved prior to March 18, 2020 to travel to Canada (provided they abide by the 14-day self-isolation requirements), The College has proactively been communicating with students.

- Provide information on federal and provincial health obligations, such as mandatory selfisolation, that international students entering Canada are required to follow on arrival at their final destination in B.C.
- Ensure transparency regarding uncertainty of border reopening and risks of international travel.
- Provide information on technology requirements to support online programming.

Communication and Education for the Campus Community

- Keep faculty, staff and students informed about what is being done to ensure safety and reduce the risk of COVID-19 transmission.
- Webpage dedicated to COVID-19 related information and updates has been developed on the College's website.
- Communicate essential health, safety and wellness (including mental health) information to faculty, students and staff.
- Provide regular check-ins with faculty and students to provide new information and opportunities for discussion.
- Maintain and keep a binder with records on all COVID-19 related information and updates sent to faculty and students.
- Ensure faculty and staff know how to raise safety concerns.
- Remind students of free mental support program Here2Talk

Education Delivery

To facilitate safe campus operations, the College has moved to a primarily remote teaching and learning model, with the vast majority of course offerings occurring via remote technology. However, some learning activities require in-person participation.

Remote learning

- Students attending classes remotely must follow existing college expectations and policies for respectful behaviour that apply to in-person classes.
- Provide instructors with information and ready access to guidance on how to manage student distress in a virtual classroom.

 Provide supports for transitioning education delivery to a remote learning environment, including providing guidance for instructors on creating respectful and inclusive learning environments.

Experiential learning and in-person instruction

The following protocols apply to a range of learning settings including but not limited to classroom-based instruction, trades training, labs, clinics.

- Implement instructor and student orientation procedures prior to room usage where applicable.
- Use cohorts and assigned seating in classrooms for students who work and/or learn together to reduce the number of close contacts and to facilitate contact tracing should it become necessary.
- Practice physical distancing, in conjunction with enhanced hand hygiene and cleaning protocols.
 - Implement measures to restrict the number of people within the physical space at any given time.
 - Stager shifts to minimize close contact.
 - o supplemental portable handwashing stations in each room.
 - In situations where the learning environment permits appropriate physical distancing, the use of non-medical masks is a matter of personal choice. It is important not to stigmatize people wearing masks.
- Apply the protocols listed in the Cleaning and Sanitizing, Physical Distancing, and PPE/Non-Medical Mask sections of this plan.
 - Non-medical masks may be required based on levels of transmission in the community and where physical distancing cannot be maintained.
 - For activities requiring the use of PPE (including medical grade surgical masks), it is the
 responsibility of the instructor to provide education and training pertaining to the
 required PPE, and to ensure that the required PPE is used appropriately.

Mental Health

Faculty, staff and students may be experiencing anxiety, depression or other mental health challenges arising from the COVID-19 pandemic.

- Resources are available to support the mental health and wellbeing of students including <u>Here2Talk</u> offering mental-health counselling available 24/7.
- Culturally-aware crisis support is available 24/7 to Indigenous people in B.C. through the <u>KUU-US</u> crisis response service.
- Faculty and staff can access counselling and wellness services through employee and family assistance programs.
- The province offers a range of <u>virtual mental health programs and services</u> to support mental health and wellness.

Maintenance and Monitoring of the Safety Plan

This Safety Plan is based on current recommendations and may change. The College will
continue to monitor health information from the British Columbia Centre for Disease Control
and the latest COVID19 updates from the Government of British Columbia, and implement
changes to the Safety Plan as required.

If you have a question or concern:

Concerns for safety on campus should be reported to your Campus Director.

Resources

WorkSafe BC

Education (Post-Secondary): Protocols for Returning to Operation https://www.worksafebc.com/en/about-us/covid-19-updates/covid-19-returning-safe-operation/education-advanced

Personal Services: Protocols for Returning to Operations: https://www.worksafebc.com/en/about-us/covid-19-returning-safeoperation/personal-services

Preventing exposure to COVID-19 in the workplace A guide for employers:

https://www.worksafebc.com/en/resources/about-us/guides/preventing-exposure-to-covid-19-intheworkplace?lang=en

Guide to reducing the risk of COVID-19: https://www.worksafebc.com/en/about-us/covid-19-updates/covid-19-returning-safe-operation

COVID-19 Safety Plan template:

https://www.worksafebc.com/en/resources/healthsafety/checklist/covid-19-safety-plan?lang=en

Government of BC:

Provincial Health Officer order – Mass Gathering Events

https://www2.gov.bc.ca/assets/gov/health/about-bc-s-health-care-system/office-of-the-provincial-health-officer/covid-19/covid-19-pho-order-gatherings-events.pdf

Go Forward Guidelines for BC Post-Secondary Institutions in the Context of COVID-19: https://www2.gov.bc.ca/assets/gov/education/post-secondary-education/institution-resources-administration/aest-postsecgoforwardguidelines.pdf

Guidance and recommendations from the Provincial Health Officer: <u>COVID-19 Provincial Support and Information</u>

BC's Restart Plan: https://www2.gov.bc.ca/gov/content/safety/emergency-preparednessresponse-recovery/covid-19-provincial-support/bc-restart-plan

COVID-19 Orders, Notices & Guidance: https://www2.gov.bc.ca/gov/content/health/about-bcs-health-care-system/office-of-the-provincial-health-officer/current-health-topics/covid-19-novelcoronavirus
Managing COVID-19 Stress, Anxiety & Depression: https://www2.gov.bc.ca/gov/content/health/about-bcs-health-care-system/office-of-the-provincial-health-officer/current-health-topics/covid-19-novelcoronavirus
Managing COVID-19 Stress, Anxiety & Depression: -your-health/mental-health-substanceuse/managing-covid-stress

Other:

BC Centre for Disease Control: http://www.bccdc.ca/health-info/diseases-conditions/covid-19 -

HealthLink BC: https://www.healthlinkbc.ca/

Canadian Mental Health Association Stay Well in Uncertain Times: https://cmha.bc.ca/covid19/

Keep our workplace safe from COVID-19

Please do not enter this workplace if you:

- Have travelled outside of Canada within the last 14 days
- Have been identified by Public Health as a close contact of someone with COVID-19
- Have been told to isolate by Public Health
- Are displaying any of the following new or worsening symptoms:
 - Fever or chills
 - Cough
 - Loss of sense of smell or taste
 - Difficulty breathing
 - Sore throat
 - Loss of appetite

- Extreme fatigue or tiredness
- Headache
- Body aches
- Nausea or vomiting
- Diarrhea

If you are displaying symptoms consistent with COVID-19, refer to HealthLink BC at 811.



HELP REDUCE THE SPREAD OF COVID-19

TAKE STEPS TO REDUCE THE SPREAD OF THE CORONAVIRUS DISEASE [COVID-19]:



follow the advice of your local public health authority



wash your hands often with soap and water for at least 20 seconds



use alcohol-based hand sanitizer (at least 60% alcohol) or an approved non-alcohol based hand sanitizer if soap and water are not available



try not to touch your eyes, nose or mouth



avoid close contact with people who are sick and practice physical distancing



cough and sneeze into your sleeve and not your hands



stay home as much as possible and if you need to leave the house practice physical distancing (approximately 2m)

SYMPTOMS

Symptoms of COVID-19 may be very mild or more serious and may take up to 14 days to appear after exposure to the virus. The most common symptoms include:







DIFFICULTY BREATHING

IF YOU HAVE SYMPTOMS



Isolate at home to avoid spreading illness to others.



Avoid visits with older adults. or those with medical conditions. They are at higher risk of developing serious illness.



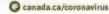
Call ahead before you visit a health care professional or call your local public health authority.



If your symptoms get worse, contact your health care provider or public health authority right away and follow their instructions.

FOR INFORMATION ON COVID-19:





CORONAVIRUS DISEASE (COVID-19) CLEANING AND DISINFECTING PUBLIC SPACES

This document provides guidance on cleaning and disinfecting of public settings, including schools, universities, public libraries, museums, public transit, communal residences and workplaces.





WHAT YOU SHOULD KNOW

- Surfaces frequently touched with hands are most likely to be contaminated. These include doorknobs, handrails, elevator buttons, light switches, cabinet handles, faucet handles, tables, countertops and electronics.
- It is not yet known how long the virus causing COVID-19 lives on surfaces, however, early evidence suggests it can live on objects and surfaces from a few hours to days.

CHOOSE A PRODUCT THAT CLEANS AND DISINFECTS

- When cleaning public spaces, choose products that clean and disinfect all at once (e.g. premixed store-bought disinfectant cleaning solutions and/or wipes when available).
 - Cleaning products remove germs, dirt, and impurities from surfaces by using soap (or detergent) and water. Cleaning does not necessarily kill germs, but by removing them, it lowers their numbers and the risk of spreading infection.

- Disinfecting products kill germs on surfaces using chemicals.
- Use only approved hard-surface disinfectants that have a Drug Identification Number (DIN). A DIN is an 8-digit number given by Health Canada that confirms the disinfectant product is approved and safe for use in Canada.

CREATE A CLEANING PROCEDURE

- Operators of community settings should develop or review protocols and procedures for cleaning public spaces. This will help determine where improvements or additional cleaning may be needed.
- Read and follow manufacturer's instructions for safe use of cleaning and disinfection products (e.g. wear gloves, use in well-ventilated area, allow enough contact time for disinfectant to kill germs based on the product being used).
- Wash hands with soap and water or use alcohol-based hand sanitizer after removing gloves.



- Use damp cleaning methods such as damp clean cloths, and/or a wet mop. Do not dust or sweep which can distribute virus droplets into the air.
- Contaminated disposable cleaning items (e.g. mop heads, cloths) should be placed in a lined garbage bin before disposing of them with regular waste. Revisable cleaning items can be washed using regular laundry soap and hot water (60-90°C). Clean and disinfect surfaces that people touch often
- in addition to routine cleaning, surfaces that are frequently touched with hands should be cleaned and disinfected more often, as well as when visibly dirty.
- Shared spaces such as kitchens and bathrooms should also be cleaned more often.



WE CAN ALL DO OUR PART IN PREVENTING THE SPREAD OF COVID-19. FOR MORE INFORMATION, VISIT

Canada.ca/coronavirus or contact 1-833-784-4397



REDUCE THE SPREAD OF COVID-19.





Wet hands with warm water



Apply scap



For at least 28 seconds, make sure to wash:



Rinse well



Dry hands well. with paper towel



Turn off tap using paper towel



palm and back of each hand



between fingers



under pails











Public Health Agence de la santé publique du Canada

Canadä

HOW TO WEAR A MEDICAL MASK SAFELY

who.int/epi-win

Do's -



Wash your hands before touching the mask



Inspect the mask for tears or holes



Find the top side, where the metal piece or stiff edge is



Ensure the colored-side faces outwords



Place the metal piece or stiff edge over your nose



Cover your mouth, nose, and chin



Adjust the mask to your face without leaving gaps on the sides



Avoid touching the mask



Remove the mask from behind the ears or head



Keep the mask away from you and surfaces while removing it



Discard the mask immediately after use preferably into a closed bin



Wash your hands after discarding the mask

Don'ts →



Do not wear a loose mask



Do not touch the front of the mask



Do not remove the mask to talk to someone or do other things that would require touching the mask



Do not Use a ripped or damp mask



Do not wear the mask only over mouth or nose



Do not leave your used mask within the reach of others



Do not re-use the mask

Remember that masks alone cannot protect you from COVID-19. Maintain at least 1 metre distance from others and wash your hands frequently and thoroughly, even while wearing a mask.





Help prevent the spread of COVID-19


In order to reduce risk of exposure to the virus that causes COVID-19, we are limiting the number of people in this space.

Address/room/space:

Occupancy limit:

people

worksafebc.com





Coronavirus COVID-19

BC Centre for Disease Control | BC Ministry of Health



SICK OR SELF-ISOLATING? DO NOT ENTER





DO NOT ENTER IF YOU ARE SICK **OR REQUIRED TO SELF-ISOLATE**












Coronavirus COVID-19

BC Centre for Disease Control | BC Ministry of Health



REDUCE THE SPREAD OF COVID-19



PHYSICAL DISTANCING IN PROGRESS

Maintain a distance of at least 2 arms lengths from others.













INSTRUCTORS: DID YOU REMEMBER TO CLEAN THE CLASSROOM?

After every class, please thoroughly wipe down all high-touch surfaces including:

- - **DOOR HANDLES** DIGHT SWITCHES
- **COMMON SPACE**

Thank you for helping to keep everyone safe and healthy.





STUDENTS: HELP KEEP OUR CLASSROOMS CLEAN!

After each class, please wipe down your station:

DESKTOP CHAIR ARMS

KEYBOARD D MOUSE

Thank you for doing your part to keep everyone safe and healthy.





To facilitate BCCDC contact tracing, anyone entering the facility must register and provide the following information:

Date	Time In	Time Out	Name	Temp (must be no greater than 37.6°C)	Do you have any cold or flu-like symptoms?	Have you returned from travel (including travel within Canada) in the last 14 days OR had *exposure to a confirmed positive case of COVID-19?		Phone number:
					☐ Yes ☐ No	☐ Yes	□ No	
					☐ Yes ☐ No	☐ Yes	□ No	
					☐ Yes ☐ No	☐ Yes	□ No	
					☐ Yes ☐ No	☐ Yes	□ No	
					☐ Yes ☐ No	☐ Yes	□ No	
					☐ Yes ☐ No	☐ Yes	□ No	
					☐ Yes ☐ No	☐ Yes	□ No	
					☐ Yes ☐ No	☐ Yes	□ No	
					☐ Yes ☐ No	☐ Yes	□No	
					☐ Yes ☐ No	☐ Yes	□ No	
					☐ Yes ☐ No	☐ Yes	□ No	
					☐ Yes ☐ No	☐ Yes	□ No	
					☐ Yes ☐ No	☐ Yes	□ No	



To facilitate BCCDC contact tracing, anyone entering the facility must register and provide the following information:

Date	Time In	Time Out	Name	Temp (must be no greater than 37.6°C)	Do you have any cold or flu-like symptoms?	Have you returned from travel (including travel within Canada) in the last 14 days OR had *exposure to a confirmed positive case of COVID-19?		Phone number:
					☐ Yes ☐ No	☐ Yes	□ No	
					☐ Yes ☐ No	☐ Yes	□No	
					☐ Yes ☐ No	☐ Yes	□ No	
					☐ Yes ☐ No	☐ Yes	□ No	
					☐ Yes ☐ No	☐ Yes	□ No	
					☐ Yes ☐ No	☐ Yes	□ No	
					☐ Yes ☐ No	☐ Yes	□ No	
					☐ Yes ☐ No	☐ Yes	□ No	
					☐ Yes ☐ No	☐ Yes	□ No	
					☐ Yes ☐ No	☐ Yes	□ No	
					☐ Yes ☐ No	☐ Yes	□ No	
					☐ Yes ☐ No	☐ Yes	□ No	
					☐ Yes ☐ No	☐ Yes	□ No	